

**TROPICAL AGRICULTURAL SCIENCE** 

Journal homepage: http://www.pertanika.upm.edu.my/

# **Ornamental Carp Fish Cultured in Settling Pond after Revegetation of Ex-Silica Mining Area**

### Iis Diatin<sup>1\*</sup>, Muhammad Mujahid<sup>2</sup>, Ahmad Teduh<sup>3</sup> and Juang R. Matangaran<sup>4</sup>

<sup>1</sup>Department of Aquaculture, Faculty of Fisheries and Marine Science, Bogor Agricultural University (IPB), Dramaga, Bogor 16680, Indonesia

<sup>2</sup>Ocean Engineering, Faculty of Civil Engineering and Environmental, Bandung Institute of Technology, Bandung 40132, Indonesia

<sup>3</sup>Alumnus of Bogor Agricultural University (IPB), Bogor 16680, Indonesia

<sup>4</sup>Department of Forest Management, Faculty of Forestry, Bogor Agricultural University (IPB), Dramaga, Bogor 16680, Indonesia

## ABSTRACT

This study looked at a settling pond at an ex-silica mine located in Sukabumi, Indonesia. The settling pond was built in order to reduce the effect of acid mine drainage. Acid mine drainage is the main pollutant at the open pit mining and it can contaminate aquatic biota. In order to utilise the settling pond, ornamental fish was cultured. The objective of this research was to analyse the possibility of aquaculture for ornamental fish in the settling pond ex-silica mining area. For this purpose, three species of ornamental fish of koi carp (*Cyprinus carpio*), gold fish (*Carassius auratus*) and comet carp (*Carassius auratus auratus*) at the settling pond were compared with control pond outside the mining area. We measured their specific growth rate and survival rate for 10 weeks. Results showed that specific growth rate indicated by length and weight for all species was higher at the settling

#### ARTICLE INFO

Article history: Received: 07 August 2017 Accepted: 01 June 2018 Published: 29 August 2018

*E-mail addresses:* iisdiatin@gmail.com (Iis Diatin) muhammad.mujahid1605@gmail.com (Muhammad Mujahid) teduhahmad@yahoo.com (Ahmad Teduh) jrmatangaran@yahoo.com (Juang R. Matangaran) \* Corresponding author pond compared with the control pond. In contrast, the survival rate percentage of all the three species was higher than those of the control pond, i.e. 48.5-93 % at the settling pond vs. 94.5-96% at the control pond. Meanwhile, the specific growth rate of weight was 0.92-1.88 % day<sup>-1</sup> at the settling pond and 0.34-0.61 % day<sup>-1</sup> at the control pond, while the length was 0.70-1.02 % day<sup>-1</sup> at the settling pond and 0.31-0.63 % day<sup>-1</sup> at the control pond. These indicated

ISSN: 1511-3701 e-ISSN: 2231-8542 that the three species of ornamental fish can be cultured at the settling pond even at low survival rate condition.

*Keywords*: Acid mine drainage, ornamental fish, plankton, settling pond, specific growth rate, water quality

## INTRODUCTION

Mining is an exploitation of non-renewable resources with significant impacts on the environment, such as alteration in landscapes, flora and fauna, soil structure, pattern of surface and deep soil water flow. An unfortunate outcome of this activity is acidic water. Due to its very low pH value, together with exposure to remaining metals and reactions with rain water, aquatic biota can be contaminated by high acidity which can also dissolve metal. The water becomes too toxic for aquatic organisms, and harm the ecosystem (Simate & Ndlovu, 2014). Vegetation alteration due to mining also affects metal, chemical and physical properties, which mobilise and transport them into soil and settling ponds (Huot et al., 2015). According to Brain (2017), mining operations change water quality and quantity in the Andes.

Fish farming is one of the efforts to make use of ex-mining area settling ponds. Several research has also confirmed the feasibility of fish farming in ex-mining ponds. For instance, Pangas catfish (*Pangasius*) *pangasius*) and catfish (*Clarias batrachus*) are widely cultivated in ex-mining ponds in Bangka Belitung Islands, Indonesia (Bidayani, 2007) and coal ex-mining ponds in Kalimantan Timur, Indonesia (Pagoray & Ghitarina, 2016). Mozambique tilapia, known locally known as mujair (Oreochromis mossambicus), has also been farmed in lead-contained ponds with weight and length growth rates of 0.453% and 0.223% respectively (Yulaipi & Aunurohim, 2013). In a similar condition, daily growth rate of catfish (Clarias gariepinus) was 11.17% (Prasetiyono, 2015). Blue tilapia (Oreochromis aerus) was also reportedly grown in settled pond containing heavy metal copper (Straus, 2003), while rainbow trout (Oncorhynchus mykiss) can be grown in mining acidic water without any physiological stress symptoms (Viadero & Tierney, 2003). However, to the best of author's knowledge, there is still limited information on ornamental fish farming in the settling pond of ex silica mining area. Therefore, this study analyses the potential of ornamental fish farming in the settling pond of an ex-silica mine.

#### METHODS

The research was conducted at a settling pond of an ex-mine. One of the silica quarries managed by a mining company is located in Sukabumi District of West Java Province Indonesia with an area of approximately 69 hectares. This company stopped its mining activities in 2013. The company has since tried restoring the ecosystem post-mining through reclamation and revegetation of their ex-mining area and it was designed to become a plantation forest. After three years planting the area, 38, 900 trees have been grown there. Twenty species of trees have been planted with by Pinus merkusii as the dominant tree species. Some cover crops have also been planted to cover the soil surface. Some kind of fertiliser was utilised in order to supply nutrient that is essential for plantation growth. There is a settling pond located in the middle of the ex-mining area. In this settling pond three species fish of ornamental carp were cultured and the specific growth rate and survival rate of those fish observed.

Experiments were carried out for four months (from March to June, 2017) in 5000 m<sup>2</sup> settling pond of ex-silica mining in Sukabumi and the control pond of 500 m<sup>2</sup> fish farming in Bogor, Indonesia. Three kinds of ornamental fish used in the study were koi carp (Cyprinus carpio) with average length of  $8.5 \pm 0.32$  cm and weight of  $19.7 \pm 1.07$  g,  $5.17 \pm 0.40$  cm long goldfish (Carassius auratus) weighed 6.71 ± 0.60 g, and  $5.36 \pm 0.36$  cm long comet carp (Carassius auratus auratus) weighed 6.40  $\pm$  0.70 g, respectively. Fish was maintained in 1.5 m x 1 m x 1 m hapa, 100 fish per hapa, for 10 weeks. Each hapa contained only one kind of ornamental species. The experiment was run in triplicates of each ornamental species, with a total of 9 hapas in each settling pond and control pond. The fish were fed daily, once every morning and afternoon, with commercial pellet Hi-Pro-Vite 788-2 (Indonesia) at 5% of biomass weight.

Fish sampling for length and weight measurement (30 number of fishes) as well as water quality, was done once every two weeks, while visual observation was done daily. Fish body weight was measured using electronic balance Kris Chef EK935OH (Indonesia) and fish body length was measured using Vernier caliper. Sampling for plankton abundance measurement was done by filtration 100 litres of surface water using 45 µm sized plankton net. Filtered water was put into 30 ml sample bottle before preservation using 3-5 drops of Lugol. Plankton abundance was expressed as individuals per litre. Temperature was measured using thermometer, while dissolved oxygen and pH were measured using DO-meter TOA-DO20 (Japan) and pH meter TOA-HM30 (Japan), respectively. Alkalinity, turbidity, TAN, nitrite, and nitrate were measured using Spectrophotometer Optima-SP300 (Japan) with regard to APHA (1989). Plankton microscopic observation was conducted in Laboratory of Aquaculture Environment of Bogor Agricultural Institute. Perimeters analysed were daily specific growth rate and survival rate, plankton abundance (phytoplankton and zooplankton), and water quality (temperature, dissolved oxygen (DO), pH, alkalinity, turbidity, total ammonia nitrogen (TAN), nitrite and nitrate).

The specific growth rate (SGR) and survival rate (SR) were calculated according to Huisman (1987):

SGR weight =  $\left[ (\ln W_t - \ln W_0)/t \right] \times 100$ 

Where  $W_0$  and  $W_t$  are the initial and final weight of the fish (g), respectively, and t is the culture period in days.

SGR length =  $[(\ln L_t - \ln L_0)/t] \times 100$ 

Where  $L_0$  and  $L_t$  are the initial and final length of the fish (cm), respectively, and t is the culture period in days.

SR (%) =  $N_t/N_0 \times 100$ 

Where  $N_0$  and  $N_t$  are the initial and final number of fish, respectively.

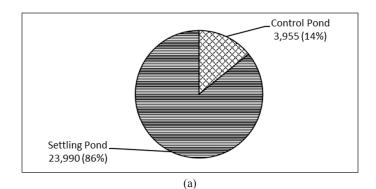
#### RESULTS

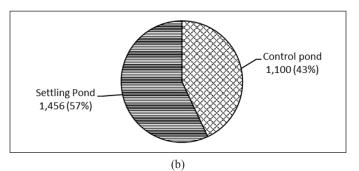
Daily weight and length growth rate of all fish were found to increase, both in the settling and control ponds, indicating that the settling pond aquatic environment can be utilised for ornamental fish farming. Specific growth rate (SGR) of ornamental fish, both in weight and length, in the settling pond was higher than that of the control. The specific growth rate of weight was 0.92-1.88 % day<sup>-1</sup> at the settling pond and 0.34-0.61 % day<sup>-1</sup> at the control pond respectively, while the length was 0.70-1.02 % day<sup>-1</sup> at the settling pond and 0.31-0.63 % day<sup>-1</sup> at the control pond respectively. Specific growth rate (SGR) and survival rate (SR) of ornamental fish in this study are shown in Table 1.

No	Location	Koi carp	Gold fish	Comet carp
		SGR w	weight (% day-1)	
1	Settling Pond	$0.92 \pm 0.05$	$1.61 \pm 0.47$	$1.88 \pm 0.15$
	Control Pond	$0.61 \pm 0.37$	$0.34 \pm 0.13$	$0.58 \pm 0.07$
		SGR le	ength (% day-1)	
2	Settling Pond	$0.70 \pm 0.33$	$0.97$ $\pm$ $0.4$	$1.02 \pm 0.46$
	Control Pond	$0.63 \pm 0.36$	$0.31 \pm 0.17$	$0.42 \pm 0.15$
			SR (%)	
3	Settling Pond	$93.00 \pm 0.00$	$48.50 \pm 0.71$	$61.00 \pm 1.41$
	Control Pond	94.50 ± 0.71	$95.00 \pm 0.00$	$96.00 \pm 0.71$

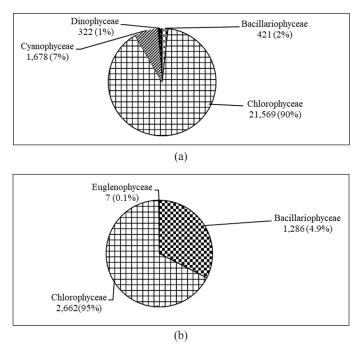
Table 1 Specific growth rate (SGR) and survival rate (SR) of ornamental fish

Phytoplankton abundance and zooplankton in the ex-mining area settling pond and control pond can be seen in Figure 1, while dominant compositions of phytoplankton and zooplankton in the exmining settling pond and control pond are shown in Figure 2 and 3 respectively. Water quality is shown in Table 2. Ornamental Carp Fish Cultured at Settling Pond





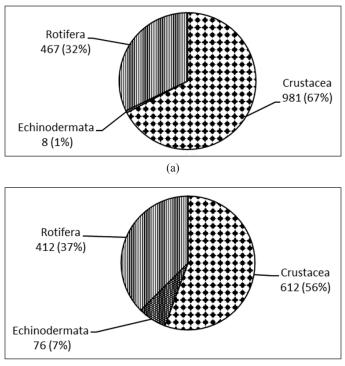
*Figure 1.* Phytoplankton (a) and zooplankton (b) abundance (individual  $L^{-1}$ ) in the settling pond and control pond



*Figure 2.* Composition and abundance of phytoplankton (individual  $L^{-1}$ ) in the settling pond (a) and control pond (b)

Pertanika J. Trop. Agric. Sc. 41 (3): 1071 - 1084 (2018)

Iis Diatin, Muhammad Mujahid, Ahmad Teduh and Juang R. Matangaran



(b)

*Figure 3*. Composition and abundance of zooplankton (individual  $L^{-1}$ ) in the settling pond (a) and control pond (b)

Table 2

Water quality in the settling pond and control pond

	Settling pond	Control pond
Temperature (°C)	27.2-29.2	26.5-27.9
DO (mg L-1)	6.1-7.8	6.0-7.1
pН	7.08-7.93	6.80-7.67
Alkalinity (mg L <sup>-1</sup> )	28.83-104.16	22.42-70.47
Turbidity (NTU)	20.5-108.0	21.0-53.0
TAN (mg L <sup>-1</sup> )	0.003-0.642	0.001-0.620
Nitrite (mg L <sup>-1</sup> )	0.005-0.457	0.008-0.424
Nitrate (mg L <sup>-1</sup> )	0.167-1.434	0.117-0.670

#### DISCUSSION

The highest rate obtained by comet fish (*Carassius auratus auratus*) of settling pond SGR length and weight of  $1.02 \pm 0.86$  % day<sup>-1</sup> and  $1.88 \pm 0.15$  % day<sup>-1</sup>, respectively,

while the lowest was obtained by control goldfish at  $0.31 \pm 0.17$  % day<sup>-1</sup> and  $0.34 \pm 0.13$  % day<sup>-1</sup> respectively (Table 1). Previous research on goldfish (*Carassius auratus*) maintained in controlled container

(tank, aquarium) fed with commercial feed resulted in the SGR of  $1.56 \pm 0.02 \text{ day}^{-1}$ (Bandyopadhyay et al., 2005), whereas those of monoculture goldfish was  $5.21 \pm$ 0.31% day-1 (Jha et al., 2006b), those of 0.08 fish L<sup>-1</sup> density was  $1.97 \pm 0.014\%$ day<sup>-1</sup> (Niazie et al., 2013), compared to the control of  $1.07 \pm 0.03\%$  day<sup>-1</sup> (Wang et al., 2015). The SGR of goldfish fed four times  $day^{-1}$  was  $0.499 \pm 0.025\%$   $day^{-1}$ , while those obtained by twice a day feeding was 0.472  $\pm$  0.009% day<sup>-1</sup> (Priestley et al., 2006). According to Popovic et al. (2016), prussian carp (Carassius gibelio) grows rapidly and it can tolerate water pollution. SGR of koi carp (Cyprinus carpio var koi) farmed in a density of 0.1 fish L<sup>-1</sup> was  $4.38 \pm 0.03\%$ day<sup>-1</sup> (Jha & Barat, 2005a), whereas those of fish maintained without water circulation was  $3.92 \pm 0.03\%$  day<sup>-1</sup> (Jha & Barat, 2005b). The koi fish fed with commercial feed was  $3.66 \pm 0.05\%$  day<sup>-1</sup> lower than the natural feed of  $5.09 \pm 0.14\%$  day<sup>-1</sup> (Jha et al., 2006a), while those of monoculture was  $5.45 \pm 0.09\%$  day<sup>-1</sup> (Jha et al., 2006b). Based on the research, ornamental fish growth rate in this study was relatively low, which was probably caused by settling and control pond water content and quality difference to those of the controlled farming media such as in the aquarium or fish tank. Fish growth is affected by age of fish, adult fish grows slower than fry and juvenile fish (Rahardjo et al., 2011). In this study, we used adult fish, so its growth was relatively slower.

Meanwhile, the SGR difference of both length or weight in settling and control pond was probably caused by availability of natural feed in those ponds. Growth is correlated with the ability to obtain food and environmental adaptation, thus food as energy source becomes one of the main factors. Energy is mainly used for metabolism, the demand which needs to be fulfilled first, with the remaining used for growth (Goddard, 1995; Jobling, 1994). Farming performances in the form of growth and survival rate, biomass, and feed conversion ratio are highly dependent on feed (Martinez-Cordova et al., 2014). A research by Mladineo et al. (2010) on sea bass (Dicentrarchus labrax) showed that fish maintained in recirculated system with algal addition (RAS+HRAP) had a higher growth rate of  $0.3 \pm 0.1\%$  day<sup>-1</sup> than without algal of  $0.23 \pm 0.1\%$  day<sup>-1</sup>. Ornamental fish in this study was fed with commercial feed and supported by aquatic natural source, such as plankton. It was reported that plankton plays an important role in fish as feed source (Feuga, 2000).

It can be seen that settling pond had higher phytoplankton and zooplankton abundance of 23, 989 individual L<sup>-1</sup> (86%) and 1456 individual L<sup>-1</sup> (57%) than the control (Figure 1), thus fish in the settling pond had higher access to natural feed than those of the control. In the area around the settling pond there was revegetation activity which used fertiliser. The nitrogen and phosphorus of fertiliser drifted through the surface run off into the settling pond. The results of Jha et al. (2004) showed that plankton abundance increased 5 times in fertilised tanks compared with those not fertilised. In both the settling and

control ponds, phytoplankton abundance was dominated by Chlorophyceae (Figure 2) indicating healthy aquatic condition (Barinova & Krupu, 2017). According to Wu et al. (2014), chlorophyte index is usable for bio-assessment of water quality. Indicators of polluted water is usually dominated by Bacillariophyceae as in the waters of the ex-gold mining area (Priyono, 2012), in estuarine Creek Nigeria (Onyema, 2007) and in a Moroccan shallow reservoir (Belokda et al., 2017). Phytoplankton acts as a primary producer for zooplankton presence as a function of food source. It was also reported in other research that zooplankton abundance directly correlated to growth rate (de Souza, 2015). High-zooplankton aquatic region is able to produce better fish growth (Jha & Barat, 2005b; Jha et al., 2006b). The growth of koi carp increased by about 1.3 times on zooplankton abundance increased approximately 5 times (Jha et al., 2004). Zooplankton observed in this research was dominated by crustacean (Figure 3), good natural feed source for fish. A report noted that koi generally likes crustaceans, such as cladocera (daphnia, moina, bosmina) and copepoda (cyclops, diaptomus, nauplii), which were found in koi gut (98.02%) from its composition, while those of goldfish was 96.55% (Jha et al., 2006b). Koi fish culture in concrete tanks containing cladocera and copepods of 1286.63 numbers L<sup>-1</sup> (79.29%) resulted in the highest SGR of  $5,14\% \pm 0.03\%$ day<sup>-1</sup> (Jha et al., 2004). Settling pond has an abundance crustacean higher at 67%, while 57% at control, supporting better

growth in the settling pond. Cladocerans is usable for bio-indicator of water quality (Montemezzani et al., 2017).

Survival rate of ornamental fish in settling pond was lower than those of control, with the highest of settling pond obtained by koi carp at  $93.0 \pm 0.00\%$  and the lowest by goldfish of at  $48.5 \pm 0.71\%$ . In the control pond, the highest survival rate was obtained by comet carp  $96.5 \pm 0.71\%$  and the lowest by koi carp of  $94.5 \pm 0.71\%$ . The survival rate is determined by water quality as certain aquatic condition is needed for optimum fish growth. Jha and Barat (2005b) reported  $95.21 \pm 1.03\%$  survival rate of koi maintained in daily water exchange, ensure better water quality, much higher than those of otherwise of  $60.43 \pm 2.39\%$ . The SGR of corydoras (Corydoras aeneous) maintained in 30% day-1 water exchange had a survival rate of 87% (Diatin et al., 2014), while those of 50% day-1 water exchange had a higher rate of 97% (Diatin et al., 2015).

In this study, data for water quality are presented in Table 2. It can be seen that temperature, DO, and pH in the settling and control ponds were in feasible range for ornamental fish farming, as koi, goldfish, and comet need to live in neutral pH of 7.0 (Petrovicky, 1988) or 6.5-7.6 (Axelrod et al., 1988), temperature of 24-28°C (Petrovicky, 1988) and minimum dissolved oxygen of 3 mg L<sup>-1</sup> (Boyd, 2001). The low survival rate of ex-mining settling pond was probably caused by too high alkalinity rate and turbidity. Minimum alkalinity concentration for fish farming is 20 mg L<sup>-1</sup> (Wedemeyer, 1996), while lower rate will cause fish

physiological stress (Bhatnagar & Devi, 2013). The most suitable alkalinity for fish is around 50 mg L<sup>-1</sup> (Boyd, 2007), 100–150 mg L<sup>-1</sup> (Wedemeyer, 1996) and 50-200 mg L<sup>-1</sup> (Bhatnagar & Devi, 2013). In this study, the alkalinity rate of settling pond (28.83-104.16 mg L<sup>-1</sup>) was relatively higher than the control pond (22.42-70.47 mg L<sup>-1</sup>). Previous research conducted on koi fish farming indicated that the alkalinity rate of  $35.14 \pm$ 0.77 mg L<sup>-1</sup> led to a survival rate of 93.363  $\pm$  0.89% (Jha & Barat, 2005a), while lower survival rate of  $60.43 \pm 2.39$  % was recorded at  $146.25 \pm 11.02 \text{ mg L}^{-1}$  alkalinity rate (Jha & Barat, 2005b). Goldfish farming at  $33.92 \pm 1.40 \text{ mg L}^{-1}$  alkalinity rate generated 91.41% survival rate (Jha et al., 2006b). Lime leaching can increase alkalinity (Bhatnagar & Devi, 2013). Revegetation activity around the settling pond uses ameliorant soil containing lime to increase soil pH. This material is supposed to come into the settling pond through surface run off, so the value of alkalinity in the settling pond has a wide range.

Turbidity represents organic and inorganic matters; both suspended, or dissolved. In this study, turbidity of exmining settling pond was at 20.5-108.0 NTU range, slightly lower than the control of 21.0-53.0 NTU. Previous research in tin ex-mining settling pond reported 300 NTU turbidity (Henny, 2010), higher than those of coal mining of 42-271 NTU (Pagoray & Ghitarina, 2016). Feasible turbidity concentration for fish farming ranged between 25 and 50 NTU (Ozbay & Boyd, 2003), less than 20 mg L<sup>-1</sup> (Wedemeyer,

1996). Other studies mentioned 30-80 NTU (Bhatnagar & Devi, 2013), 0.9-132.3 NTU in pond (Xu & Boyd, 2016), and  $50.7 \pm 5.5$  NTU for carp fish in freshwater reservoir (Akhurst et al., 2017). Turbidity is influenced by the resultant effect of several factors, such as suspended clay particles, dispersion of plankton organisms, and particulate organic matter (Bhatnagar & Devi, 2013). The high turbidity in the settling pond was due to the high plankton abundance, whereas in the control pond its abundance was relatively low. More specifically, the phytoplankton abundance in the settling pond was 6 times higher than that of the control pond (Figure 1). Relatively high alkalinity and turbidity rate presumably indicate lower survival rate in the settling pond.

Toxic parameter of water quality for fish is ammonia (Ebeling et al., 2006) that is harmful even in very low concentration (Crab et al., 2007; Hu et al., 2013), and thus generally recognised as pollutant (Yang et al., 2011). According to Lamoljo et al. (2009) there was a relationship between concentration of N and the nutrient from fertiliser. In this research location, the change of N concentration in water was associated with the applications of fertiliser. Research showed that the total ammonia nitrogen (TAN) value of settling pond was at 0.003-0.642 mg L<sup>-1</sup>, and this was similar to that of the control at  $0.003-0.620 \text{ mg L}^{-1}$ . Ammonia toxicity level also depends on fish species and size (Stickney, 2005). According to Boyd (2008), TAN concentration above 2 mg L<sup>-1</sup> is potentially dangerous at pH

above 8. Total nitrogen of carp (*Cyprinus carpio*) maintained in freshwater reservoir was  $1.74 \pm 0.26 \text{ mg L}^{-1}$  (Akhurst et al., 2017). Acute ammonia concentration for common carp (*Cyprinus carpio*) was at LC<sub>50</sub> 96 h, pH 7.46-7.53, was 0.76-1.26 mg L<sup>-1</sup> (Abbas, 2006), at LC<sub>50</sub> 96 h of crucian carp (*Carassius auratus*) was 0.511 ± 0.007 mg L<sup>-1</sup> (Yang et al., 2010), while at EC<sub>50</sub>s was 0.1997 mg L<sup>-1</sup> (Yang et al., 2011).

The nitrite level of the settling pond was 0.005-0.457 mg L<sup>-1</sup> lower than the control pond at 0.008-0.424 mg L<sup>-1</sup>. Sensitivity against nitrite is determined by fish size and age (Kroupova et al., 2016; Zhang et al., 2012), species, sex (Zhang et al., 2012), pH, dissolved oxygen, and temperature (Kroupova et al., 2005). Bigger size or older fish is more tolerant to nitrite (Zhang et al., 2012). Nitrite concentration of 0.7 mg L<sup>-1</sup> in common carp (*Cyprinus carpio*) induced retards growth (Kroupova et al., 2016). Nitrate concentrations of settling and control ponds were 0.167–1.434 mg L<sup>-1</sup> and 0.117-0.670 mg L<sup>-1</sup> respectively. Nitrate is relatively not toxic for fish, however the maximum nitrate concentration that is safe for fish farming is 50 mg L<sup>-1</sup> (Kroupova et al., 2005; Yusoff et al., 2011). At 0.211  $\pm$  0.048 mg L<sup>-1</sup> nitrite concentration and nitrate at  $0.608 \pm 0.96$  mg L<sup>-1</sup>, approximately 40% of koi would not survive (Jha & Barat, 2005b) while mortality rate was around 32% at 0.014  $\pm$  0.005 mg L<sup>-1</sup> nitrite and 0.095  $\pm$  $0.012 \text{ mg L}^{-1}$  nitrate (Jha et al., 2006a). The values of TAN, nitrite and nitrate in the settling ponds were still within tolerable limits for ornamental fish farming; however, if the concentration increased it could have inhibited the growth and survival of fish.

#### CONCLUSION

Ornamental fish maintained in the settling pond an ex-silica mine had higher specific growth rate of length and weight than those of the control pond, but lower survival rate. All the three ornamental fish types can be maintained in the ex-silica mining area settling pond. The settling pond of ex-silica mining which had been closed for mining activity, can be utilised for fish culture. It can become a model for utilisation of settling ponds of other ex-mining areas.

#### ACKNOWLEDGEMENT

The author acknowledges with gratitude the Ministry of Research, Technology and Higher Education, and LPPM of Bogor Agricultural University, for its financial support through research fund (BPPTN) in 2017-2018.

#### REFERENCES

- Abbas, H. H. (2006). Acute toxicity of ammonia to common carp fingerlings (*Cyprinus carpio*) at different pH levels. *Pakistan Journal of Biological Sciences*, 9(12), 2215-2221.
- Akhurst, D. J., Jones, G. B., Clark, M., & Reichelt-Brushett, A. (2017). Effects of fish and macrophytes on phytoplankton and zooplankton community structure in a subtropical freshwater reservoir. *Limnologica*, 62, 5-18.
- American Public Health Association. (1989). Standard Methods for the examination of Water and

Wastewater (20<sup>th</sup> edition). Washington DC: American Public Health Association, American Water Works Association, Water Pollution Control Federation.

- Axelrod, H. R., Emmens, C. W., Sculthorpe, D., Vorderwinkler, W., Pronek, N., & Burgess, W.
  E. (1988). *Exotic tropical fishes* (29th edition). United States (US): T.F.H. Publications Inc.
- Bandyopadhyay, P., Swain, S. K., & Mishra, A. (2005). Growth and dietary utilization in gold fish (*Carassius auratus* Linn) fed diets formulated with various local agro-products. *Bioresource Technology*, 96, 731-740.
- Barinova, S., & Krupa, E. (2017). Bioindication of ecological state and water quality by phytoplankton in the Shardara Reservoir, Kazakhstan. *Environment and Ecology Research*, 5(2), 73-92.
- Belokda, W., Khalil, K., Loudiki, M., Aziz, F., & Elkalay, K. (2017). (in press). First assessment of phytoplankton diversity in a Marrocan shallow reservoir (Sidi Abderrahmane). Saudi Journal of Biological Sciences. doi: 10.1016/j. sjbs.2017.11.047.
- Bhatnagar, A., & Devi, P. (2013). Water quality guidelines for the management of pond fish culture. *International Journal of Environmental Sciences*, 3(6), 1980-2009.
- Bidayani, E. (2007). Aquaculture analysis of Patin (*Pangasius pangasius*) and Dumbo catfish (*Clarias gariepinus*) substitute result the formulated meals (pellets) with chicken guts, in Kolong (the lakes of tin mining activity). *Akuatik*, 1(1), 21-26.
- Boyd, C. E. (2001). Water quality standards: Dissolved Oxygen. *Global Aquaculture Advocate*, 4(6), 70-71.
- Boyd, C. E. (2007). Total alkalinity, total hardness. *Global Aquaculture Advocate*, *10*(2), 64-66.

- Boyd, C. E. (2008). Nitrogen limiting factor in aquaculture production. *Global Aquaculture Advocate*, *11*(2), 61-62.
- Brain K. A. (2017). The impacts of mining on livelihoods in the Andes: A critical overview. *The Extractive Industries and Society*, 4, 410-418.
- Crab, R., Avnimelech, Y., Defoirdt, T., Bossier, P., & Verstrate, W. (2007). Nitrogen removal techniques in aquaculture for a sustainable production. *Aquaculture*, 271, 1-14.
- De Souza, J. R. G., Solimano, P. J., Maiztegui, T., Rafael, C., Baigun M., & Colautti, D. C. (2015). Effect of stocking density and natural food availability on the extensive cqage culture of pajerrey (*Odontesthes bonariensis*) in a shallow Pampean lake in Argentina. *Aquaculture Research*, 46, 1332-1344.
- Diatin, I., Harris, E., Suprayudi, M. A., & Budiardi, T. (2014). The growth and survival rate of ornamental fish bronze corydoras (*Corydoras aeneus* Gill 1858) in high density cultured. *Jurnal Iktiologi Indonesia*, 14(2), 123-134.
- Diatin, I., Suprayudi, M. A., Budiardi, T., Surawidaja,
  E. H., & Widanarni. (2015). Intensive culture of corydoras ornamental fish (*Corydoras aeneus*):
  Evaluation of stocking density and water exchange. *AACL Bioflux*, 8(6), 975-987.
- Ebeling, J. M., Timmons, M. B., & Bisogni, J. J. (2006). Engineering analysis of the stoichiometry of photoautotrophic, autotrophic, and heterotrophic removal of ammonia–nitrogen in aquaculture systems. *Aquaculture*, 257, 346-358.
- Feuga, A. M. (2000). The role of microalgae in aquaculture: situation and trends. *Journal of Applied Phycology*, 12, 527-534.
- Goddard, S. (1995). Feed management in intensive aquaculture. Berlin, Germany: Springer Science & Business Media.

- Henny, C. (2010). "Kolong" the former tin mining in Bangka Island: Water quality problems and alternative solutions to the utilization. *Oseanologi dan Limnologi di Indonesia*, 37(1), 135-154.
- Hu, Z., Lee, J. W., Chandran, K., Kim, S., Sharma, K., Brotto, A. C., & Khanal, S. K. (2013). Nitrogen transformations in intensive aquaculture system and its implication to climate change through nitrous oxide emissions. *Bioresource Technology*, 130, 314-320.
- Huisman, E. A. (1987). The principles of fish culture production. The Netherland (NL): Department of Fish and Fisheries, Wageningen Agricultural University.
- Huot, H., Sere, G., Charbonnier, P., Simonnot, M. O., & Morel J.L (2015). Lysimeter monitoring as assessment of the potential for revegetation to manage former iron industry settling ponds. *Science of the Total Environment 526*, 29-40.
- Jobling, M. (1994). *Fish bioenergetics*, London: Chapman & Hall.
- Jha, P., Sarkar, K., & Barat, S. (2004). Effect of different application rates of cowding and poultry excreta on water quality and growth of ornamental carp, *Cyprinus carpio* vr.koi, in concrete tanks. *Turkish Journal of Fisheries and Aquatic Sciences*, 4, 17-22.
- Jha, P., & Barat, S. (2005a). The effect of stocking density on growth, survival rate, and number of marketable fish produced of koi carps, *Cyprinus carpio* vr.koi in concrete tanks. *Journal of Applied Aquaculture*, 17(30), 89-102.
- Jha, P., & Barat, S. (2005b). Effect of water exchange on water quality and the production of ornamental carp (*Cyprinus carpio* Var. Koi L) cultured in concrete tanks manured with poultry excreta. *Archives of Polish Fisheries*, 13, 77-90.
- Jha, P., Sarkar, K., & Barat, S. (2006a). A comparison of growth, survival rate and number of marketable

koi carp produced under different management regimes in earthen ponds and concrete tanks. *Aquaculture International*, *14*, 616-626.

- Jha, P., Sarkar, K., Barat, S. (2006b). Comparison of food selection and growth performance of koi carp, *Cyprinus carpio* L and goldfish, *Carassius auratus* L in mono- and polyculture rearing in tropical ponds. *Aquaculture Research*, 37, 389-397.
- Kroupova, H.K., Machova, J., & Svobodova, Z. (2005). Nitrite influence on fish: A review. *Veterinarni Medicina*, 50(11), 461-471.
- Kroupova, H. K., Valentova, O., Svobodova, Z., Sauer, P., & Machova, J. (2016). *Reviews in Aquaculture*, 1–18. doi: 10.1111/raq.12184
- Lamoljo, R. M., Ismail, A., & Yap, C. K. (2009). Nitrate, Ammonia and Phosphate Concentrations in the Surface Water of Kuala Gula Bird Sanctuary, West Coast of Peninsular Malaysia. *Pertanika Journal of Tropical Agricultural Science*, 32(1), 1-5.
- Martinez-Cordova, L. R., Emerenciano, M., Miranda-Baeza, A., & Martinez-Porchas M. (2014).
  Microbial-based systems for aquaculture of fish and shrimp: an updated review. *Reviews in Aquaculture*, 6, 1-18.
- Mladineo, I., Bocina, I., Przybyla, C., Fievet, J., & Blancheton J. P. (2010). Fish growth and health aspects of sea bass (*Dicentrarchus labrax*) reared in standard vs. high rate algal pond recirculation Toxic effect of nitrite on freshwater organisms: A review systems. *Aquatic Living Resources*, 23, 217-224.
- Montemezzani, V., Duggan, I. C., Hogg, I. D., & Craggs, R. J. (2017). Assessment of potential zooplankton control treatments for wastewater treatment high rate algal ponds. *Algal Research*, 24, 40-63.
- Niazie, E. H. N., Imanpoor, M., Taghizade, V.T., & Zadmajid V. (2013). Effect of density stress on

growth indices and survival rate of goldfish (*Carassius auratus*). *Global Veterinaria*, 10(3), 365-371.

- Onyema, I. C. (2007). The phytoplankton composition, abundance and temporal variation of a polluted estuarine Creek in Lagos, Nigeria. *Turkish Journal of Fisheries and Aquatic Sciences*, 7, 89-96.
- Ozbay, G., & Boyd, C. E. (2003). US study finds turbidity useful in TSS, ISS estimates. *Global Aquaculture Advocate*, *6*(4), 58-60.
- Pagoray, H., & Ghitarina. (2016). Characteristic of water quality of coal post-mining pool which used for fish cultivation. *Ziraa'ah*, 41(2), 276-284.
- Petrovicky, I. (1988). *Aquarium fish of the world*. Arch Cape Press.
- Popovic, N.T., Strunjak-Perovic, I., Barisic, J., Kepec, S., Jadan, M., Beer-Ljubic, B., & Coz-Rakovac, R. (2016). Native prussian carp (*Carassius gibelio*) health status, biochemical and histological responses to treated wastewater. *Environmental Pollution*, 218, 689-701.
- Prasetiyono, (2015). Compos ability in reducing content of lead heavy metal in fish farming culture media. *Jurnal Akuatika*, VI(1), 21-29.
- Priestley, S. M., Stevenson, A. E., & Alexander, L. G. (2006). Growth rate and body condition in relation to group size in Black Widow Tetras (*Gymnocorymbusternetzi*) and common goldfish (*Carassius auratus*). *The Journal of Nutrition*. 136(7), 2078S-2080S.
- Priyono, A. (2012). Aquatic biota in gold mines area of PT Natarang Mining, South Lampung. *Media Konservasi*, 17(1), 16-22.
- Rahardjo, M. F., Sjafei, D. S., Affandi, R., Sulistiono.,& Hutabarat, J. (2011). *Ichthyology*. Bandung: Lubuk Agung Publishing.
- Stickney, R. R. (2005). *Aquaculture: An introductory text*, Cambridge: CABI Publishing.

- Straus, D.L. (2003). The acute toxicity of copper to blue tilapia in dilutions of settled pond water. *Aquaculture*, *219*, 233-240.
- Simate, G.S., & Ndlovu, S. (2014). Acid mine drainage: Challenges and opportunities. *Journal* of Environmental Chemical Engineering, 2, 1785-1803.
- Viadero, R. C., & Tierney, A. E. (2003). Use of treated mine water for rainbow trou (*Oncorhynchus mykiss*) culture-a preliminary assessment. *Aquaculture Engineering*, 29, 43-56.
- Wang, G., Yu, E., Xie, J., Yu, D., Li, Z., Luo, W., & Zheng Z. (2015). Effect of C/N ratio on water quality in zero-water exchange tanks and the biofloc supplementation in feed on the growth performance of crucian carp, *Carassius auratus*. *Aquaculture*, 443, 98-104.
- Wedemeyer, G.A. (1996). Physiology of fish in intensive culture systems. New York: Chapman & Hall. p. 232.
- Wu, N., Schmalz, Z., & Fohrer, N. (2014). Study progress in riverine phytoplankton and its use as bio-indicator-a review. *Austin Journal of Hydrology*, 1(1), 01-09.
- Xu, Z., & Boyd, C.E. (2016). Reducing the monitoring parameters of fish pond water quality. *Aquaculture*, 465, 359-366.
- Yang, W., Xiang, F., Sun, H., Chen, Y., Minter, E., & Yang, Z. (2010). Changes in the selected hematological parameters and gill Na<sup>+</sup>/K<sup>+</sup> ATPase activity of juvenile crucian carp *Carassius auratus* during elevated ammonia exposure and the post-exposure recovery. *Biochemical Systematics and Ecology*, *38*, 557-562.
- Yang, W., Sun, H., Xiang, F., Yang, Z., & Chen, Y. (2011). Response of juvenile crucian carp (Carrasius auratus) to long-term ammonia exposure: Feeding, growth, and antioxidant defenses. *Journal of Freshwater Ecology*, 26(4), 563-570.

Pertanika J. Trop. Agric. Sc. 41 (3): 1071 - 1084 (2018)

- Yulaipi, S., & Aunurohim. (2013). Bioaccumulation of heavy metals Plumbum (Pb) and relationship with the growth rate of fish. *Jurnal Sains dan Seni Pomits*, 2(2), 2337-3520.
- Yusoff, F. M., Banerjee, S., Khatoon, H., & Shariff, M. (2011). Biological approaches in management of nitrogenous compounds in aquaculture systems.

Dynamic Biochemistry, Process Biotechnology and Molecular Biology, 5(1), 21-31.

Zhang, L., Xiong, D.M., Li, B., Zhao, Z.G., Fang, W., Yang, K., & Fan, Q.X. (2012). Toxicity of ammonia and nitrite to yellow catfish (*Pelteobagrus fulvidraco*). Journal of Applied Ichthyology, 28, 82-86.